



A group of women raise hands to volunteer for picket duty during the Shirtwaist strike of 09-1910, photo by Kheel Center














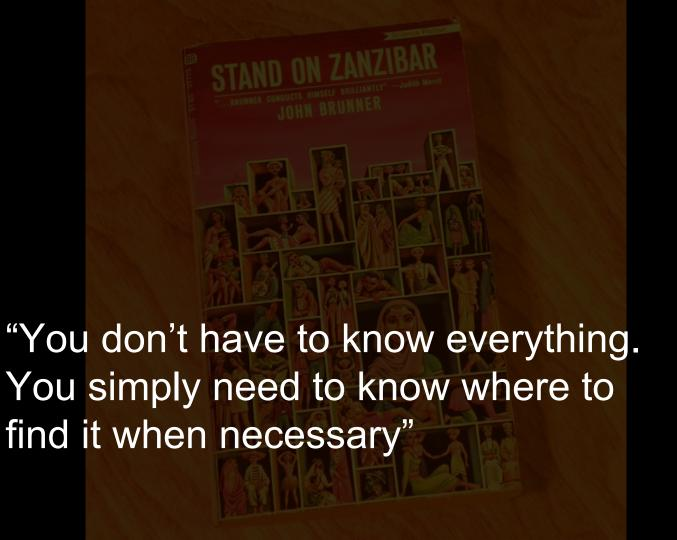
Doc Rivers | Boston Celtics, by Mark Runyon

http://sportsmedicine.about.com/od/tipsandtricks/a/qualitycoach.htm A good coach...

- Knows the sport
- Seeks out new information
- Is a motivator
- Knows the athlete
- Is an effective communicator
- Is a good listener
- Is disciplined
- Leads by example
- Displays commitment
- Is a good student

Doc Rivers | Boston Celtics, by Mark Runyor











OBSTACLES

BACK TO TOP



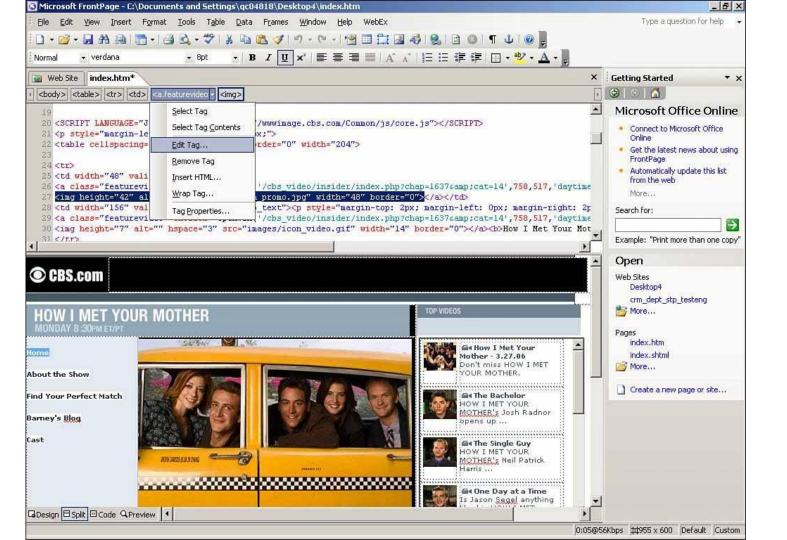
THE WEB'S MESSIEST CHALLENGE!











7 The global structure of an HTML document

Contents

- 1. Introduction to the structure of an HTML document
- 2. HTML version information
- 3. The HTML element
- 4. The document head
 - 1. The HEAD element
 - The TITLE element
 The title attribute
 - Meta data
 - Specifying meta data
 - The META element
 - Meta data profiles
- 5. The document body
 - 1. The BODY element
 - 2. Element identifiers: the id and class attributes
 - 3. Block-level and inline elements
 - 4. Grouping elements: the DIV and SPAN elements
 - 5. Headings: The H1, H2, H3, H4, H5, H6 elements
 - 6. The ADDRESS element

7.1 Introduction to the structure of an HTML document

An HTML 4 document is composed of three parts:

- 1. a line containing HTML version information,
- 2. a declarative header section (delimited by the HEAD element),
- 3. a body, which contains the document's actual content. The body may be implemented by the BODY element or the FRAMESET element.

White space (spaces, newlines, tabs, and comments) may appear before or after each section. Sections 2 and 3 should be delimited by the HTML element.

Here's an example of a simple HTML document:







google.com/chrome/business

Browserimplementatie en -beheer. Gestandaardiseerd, simpel en veilig



REFERENCES | EXAMPLES | FORUM | ABOUT

HTML Tutorial - (HTML5 Compliant) HTML Basic HTML HOME

« W3Schools Home

With HTML you can create your own Web site.

This tutorial teaches you everything about HTML.

HTML is easy to learn - You will enjoy it.



WEB BUILDING

WEB HOSTING

Lowest Price Hosting

XML Editor - Free Trial!

FREE Website BUILDER

D X

Q

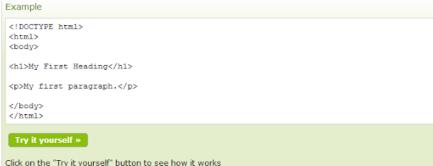
Examples in Each Chapter

This HTML tutorial contains hundreds of HTML examples.

With our online HTML editor, you can edit the HTML, and click on a button to view the result.



ogle Snels



HTML XHTML HTML5 News HTML 5 Intro

applications

HTML Introduction

HTML Editors

HTML Elements

HTML Attributes

HTML Headings

HTML Paragraphs

HTML Formatting

HTML Links

HTML Head

HTML CSS

HTML Images

HTML Tables HTML Lists

HTML Blocks

HTML Layout

HTML Forms

HTML Iframes HTML Colors

HTML Colornames

HTML Colorvalues

HTML JavaScript

HTML Quick List HTML Summary

HTML Entities HTML URL Encode

HTML Basic

Start learning HTML now!



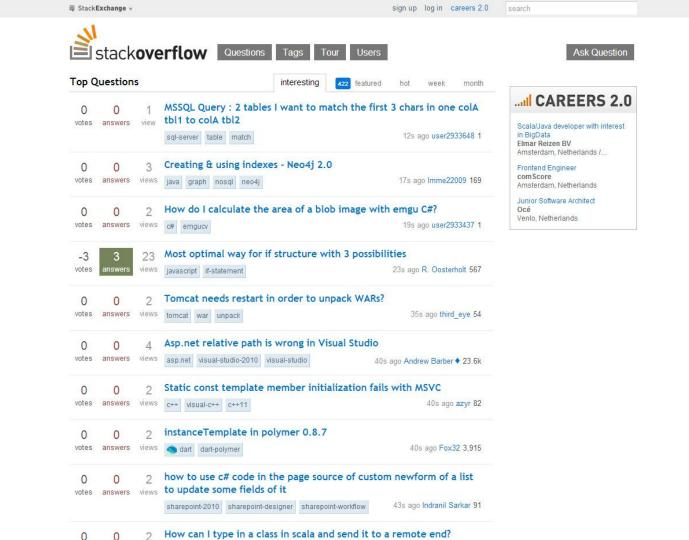
Most 🔼 HTML elements can have attributes








http://docs.webplatform.org/wiki/beginners











Applying HTML structure
Understanding document flow and CSS positioning
Using CSS3 to design
Understanding modular elements
Basic principles of responsive design/mobile first
Applying retina images
Applying responsive design
Understanding of (perceived) front and performance



