Configuration Management *A True Life Story*





John E. Picozzi

Senior Drupal Architect





Nathan Dentzau

Senior Developer





chromatichq.com chromatichq.com/users/nathan-dentzau nathan@chromatichq.com







What is configuration?



"

In Drupal, configuration is the collection of admin settings that determine how the site functions, as opposed to the content of the site.

https://www.drupal.org/docs/8/configuration-management

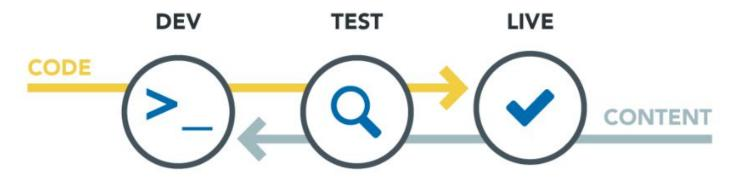
Configuration vs. Content

Configuration	Content
Content types	Nodes
Taxonomy vocabulary	Taxonomy terms
Menus	Menu links
Blocks	Block content
Media types	Media



Pantheon Workflow

Code Moves Up, Content Moves Down



https://pantheon.io/docs/pantheon-workflow/#code-moves-up-content-moves-down



Other types of configuration

- Fields (for entities)
- Views
- Display modes (for entities)
- Image styles

- Language settings
- System settings
- User roles
- Module settings



Where is configuration stored?



Page 9 | Configuration Management: A True Life Story

Configuration Storage: Database

- Active configuration
- Stored in a relational database
- Changes applied immediately
- Benefits:
 - Performance
 - Security





Configuration Storage: Filesystem

- Staged configuration
- Stored on the filesystem as YAML files
- Changes applied by export or import
- Benefits:
 - Portability
 - Security





Configuration Manager



Page 12 | Configuration Management: A True Life Story

Configuration Manager

- Core module
- Import and export a single set of configuration to the filesystem
 - User Interface
 - o Drush
- Install configuration from modules, profiles and themes
 - Required config
 - Optional config

Synchronize Synchronize Import Export Home » Administration » Configuration » Development Used config split configuration: Local 1 new Name Operations saml.service provider.plan View differences 5 changed Name config split.config split.dev View differences View differences config_split.config_split.local config_split.config_split.prod View differences saml.service_provider.member View differences config_split.config_split.stage View differences language.es configuration collection

Import all

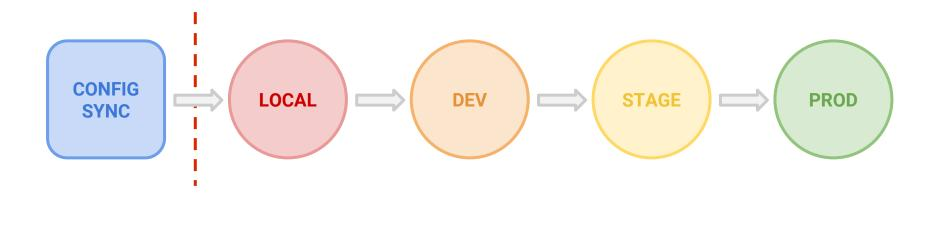


	View changes of core.extension		View Differences
	view changes of corelextension		
	ACTIVE	STAGED	
	commerce_paypal: 0	commerce_paypal: 0	
	commerce_price: 0	commerce_price: 0	
	 commerce_pricelist: 0 		
_por	commerce_product: 0	commerce_product: 0	
_poi	commerce_promotion: 0	commerce_promotion: 0	
	Back to 'Synchronize configuration' page.		



Configuration Manager: Workflow

The Configuration Management module offers a linear workflow where each environment shares the same set of configuration.



CHROMATIC

oomph

Configuration Split



Page 16 | Configuration Management: A True Life Story

Configuration Split

- Contributed module
- Import and export multiple sets (splits) of configuration to the filesystem
 - User Interface
 - Drush
- Enable/disable modules or themes for different environments
- Store different configuration values for different environments
 - Complete Split / Blacklist
 - Conditional Split / Graylist

Configuration Split Setting

Home » Administration » Configuration » Development » Synchronize

Add Configuration Split Setting

Configuration Split Setting	Machine name	Status	Operations
Development	dev	inactive	Edit 💌
Local	local	active (overwritten)	Edit 🔻
Production	prod	inactive	Edit 💌
Staging	stage	inactive	Edit 💌



COMPLETE SPLIT

Modules

Admin Toolbar Admin Toolbar Links Access Filter Admin Toolbar Extra Tools Automated Cron Backup and Migrate

Select modules to split. Configuration depending on the modules is automatically split off completely as well.

Configuration items

domain.record.store_leica_geosystems_com_it domain.record.store_leica_geosystems_com_jp domain.settings domain_access.settings domain_alias.alias.leicastore_Indo_site

Select configuration to split. Configuration depending on split modules does not need to be selected here specifically.

Additional configuration

Select additional configuration to split. One configuration key per line. You can use wildcards.

Complete Split/Blacklist: Configuration listed here will be removed from the sync directory and saved in the split directory instead. Modules will be removed from core.extension when



Complete Split

CONDITIONAL SPLIT

Configuration items

block_content.type.card_callout block_content.type.card_callout_display coffee.configuration comment.type.comment commerce avatax.settings

Select configuration to split conditionally.

Additional configuration

Conditional Split

Select additional configuration to conditionally split. One configuration key per line. You can use wildcards.

Include dependent configuration

If this is set, conditionally split configuration will also include configuration that depends on it.

Split only when different

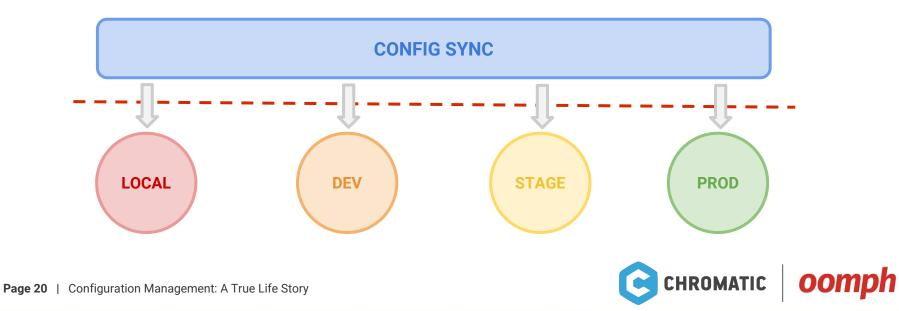
If this is set, conditionally split configuration will not be exported to the split directory if it is equal to the one in the main sync directory.

Conditional Split/Graylist: Configuration listed here will be left untouched in the main sync directory. The *currently active* version will be exported to the split directory. Use this for configuration that is different on your site but which should also remain in the main sync directory.



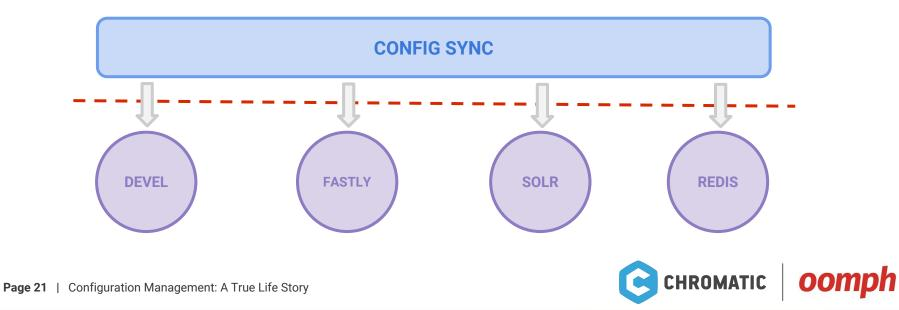
Configuration Split: Environment Workflow

Creating configuration splits by environment allows developers to group sets of configuration that differ per environment (e.g. dev, test, prod).



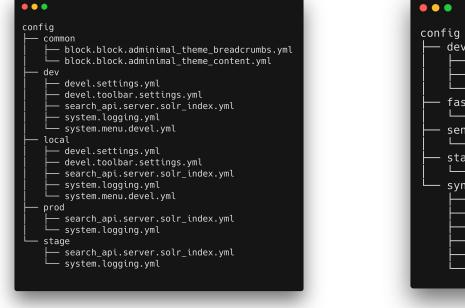
Configuration Split: Feature Workflow

Creating configuration splits by features allows developers to turn individual features (e.g. modules) on and off no matter the context the site is running in.

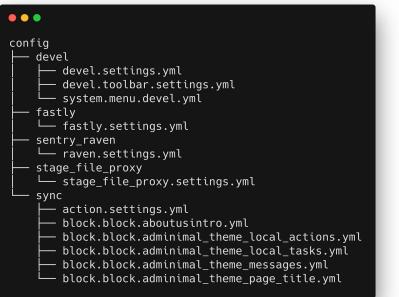


Comparison of Config Directories

Environment Splits



Feature Splits





Comparison of Settings Files

Environment Splits



..... <?php witch (\$ ENV['DRUPAL ENVIRONMENT']) { case 'local': \$config['config_split.config_split.devel']['status'] = TRUE; \$config['config split.config split.stage file proxy']['status'] = TRUE: case 'dev': \$config['config_split.config_split.stage_file_proxy']['status'] = TRUE; case 'stage': \$config['config_split.config_split.stage_file_proxy']['status'] = TRUE; case 'prod': \$config['config_split.config_split.fastly']['status'] = TRUE; \$config['config_split.config_split.sentry_raven']['status'] = TRUE;

Feature Splits

Note: Each config split is turned **<u>OFF</u>** by default, enabling splits are cleaner in settings.php



Page 23 | Configuration Management: A True Life Story

Configuration Read-only



Configuration Read-only

- Contributed module
- Prevents administrators from editing active configuration through the User Interface
- Module can be enabled per environment with Configuration Split
- Warning: Have a solid continuous integration pipeline and testing procedures in place before enabling in a production environment.

Extend

Update List Uninstall Home » Administration This form will not be saved because the configuration active store is read-only. A No update information available. Run cron or check manually. Install new module Filter by name or description Enter a part of the module name or description ▼ CORE



Config Ignore



Page 26 | Configuration Management: A True Life Story

Config Ignore

- Contributed module
- Allows for defined config to be ignored by import and export
- Module can be enabled per environment with Configuration Split

 <u>Compatibility with Config Readonly:</u> You can use the **Config Ignore Read-only** module to automatically whitelist configuration forms that are ignored.

Ignore

Synchronize	Import	Export	Ignore	
-------------	--------	--------	--------	--

Home » Administration » Configuration » Development » Synchronize

Configuration entity names to ignore

user.settings webform.webform.*



Thank You! Thank you for listening. If you have any questions feel free to contact us.

nathandenzau











SAY HELLO TO OUR TEAM AT BOOTH 516!





chromatichq.com @chromatichq

nathan@chromatichq.com

oomphinc.com @oomphinc

jpicozzi@oomphinc.com



Join us for contribution opportunities Friday, April 12, 2019

Mentored Contribution

> 9:00-18:00 Room: 602

First Time Contributor Workshop

> 9:00-12:00 Room: 606

General Contribution

> 9:00-18:00 Room: 6A

#DrupalContributions



What did you think?

Locate this session at the DrupalCon Seattle website: http://seattle2019.drupal.org/schedule

Take the Survey!

https://www.surveymonkey.com/r/DrupalConSeattle

